

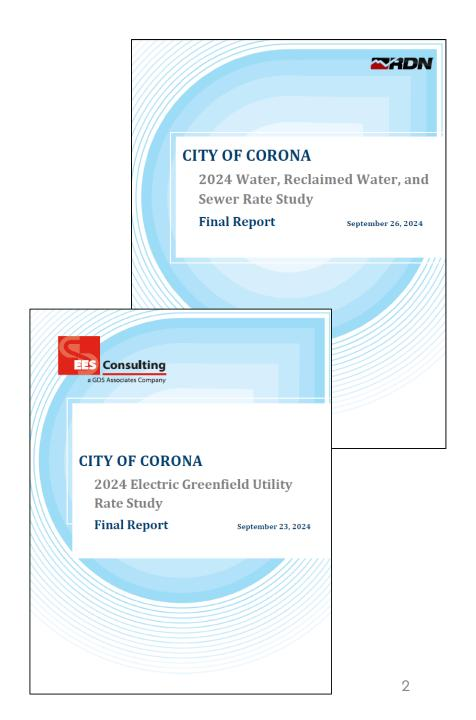
Utilities Rate Study

Katie Hockett
Assistant Director of Utilities



The Ask

City Council receive and file Utilities Rate Study Administrative Report as prepared by RDN



Schedule

- Council Workshop 1 (policy objectives) May 1, 2024
- Council Workshop 2 (financial plan presentation) June 5, 2024
- Council Workshop 3 (rate structure options) July 3, 2024
- Council Workshop 4 (recommendations) August 21, 2024
- Council Meeting to Receive Report October 2, 2024
- Rate Hearing November 20, 2024
- Second Reading December 4, 2024
- Rate Implementation January 1, 2025

Water Rates

Fixed Rates

Motor Sizo	Current Rate	FY 2025	FY 2026	FY 2027	FY 2028	FY 2029
Meter Size	Rate	F1 2025	FY 2020	FY 2027	FY 2020	F1 2029
5/8"	\$27.09	\$32.79	\$35.75	\$38.96	\$42.47	\$46.29
3/4"	\$36.46	\$42.94	\$46.80	\$51.02	\$55.61	\$60.61
1"	\$55.18	\$63.23	\$68.92	\$75.12	\$81.88	\$89.25
1 1/2"	\$101.98	\$113.94	\$124.20	\$135.38	\$147.56	\$160.84
2"	\$158.13	\$174.81	\$190.54	\$207.69	\$226.38	\$246.75
3"	\$335.95	\$367.54	\$400.62	\$436.67	\$475.97	\$518.81
4"	\$598.02	\$651.56	\$710.20	\$774.12	\$843.79	\$919.74
6"	\$1,505.89	\$1,635.51	\$1,782.70	\$1,943.15	\$2,118.03	\$2,308.65
8"	\$2,629.02	\$2,852.76	\$3,109.51	\$3,389.36	\$3,694.40	\$4,026.90
10"	\$3,939.33	\$4,272.88	\$4,567.44	\$5,076.61	\$5,533.51	\$6,031.52

Variable Rates

Tier	Current Rate	FY 2025	FY 2026	FY 2027	FY 2028	FY 2029
Tier 1	\$1.93	\$1.96	\$2.13	\$2.32	\$2.53	\$2.76
Tier 2	\$2.77	\$3.31	\$3.60	\$3.93	\$4.28	\$4.67
Tier 3	\$5.48	\$4.38	\$4.77	\$5.20	\$5.67	\$6.18
Tier 4	\$9.12	\$5.22	\$5.69	\$6.20	\$6.76	\$7.36
Tier 5	\$13.59					

Note: Hydrant and fireline consumption billed at Tier 4 variable

Private Fireline - Fixed

Meter	Current	EV 2025	EV 2026	5 77.2027	5 1/ 2020	EV 2020
Size	Rate	FY 2025	FY 2026	FY 2027	FY 2028	FY 2029
5/8"	\$8.60	\$12.64	\$13.78	\$15.02	\$16.37	\$17.84
3/4"	\$8.60	\$12.64	\$13.78	\$15.02	\$16.37	\$17.84
1"	\$8.60	\$12.64	\$13.78	\$15.02	\$16.37	\$17.84
1 1/2"	\$8.60	\$13.33	\$14.53	\$15.84	\$17.27	\$18.82
2"	\$9.74	\$14.91	\$16.25	\$17.71	\$19.31	\$21.05
3"	\$10.81	\$17.63	\$19.21	\$20.94	\$22.83	\$24.88
4"	\$16.76	\$27.38	\$29.84	\$32.53	\$35.46	\$38.65
6"	\$32.74	\$44.20	\$48.18	\$52.51	\$57.24	\$62.39
8"	\$60.29	\$69.50	\$75.76	\$82.57	\$90.01	\$98.11
10"	\$101.72	\$104.57	\$113.98	\$124.24	\$135.42	\$147.61

Reclaimed Water Rates

Fixed Rates

Meter Size	Current Rate	FY 2025	FY 2026	FY 2027	FY 2028	FY 2029
5/8"	\$23.52	\$26.64	\$27.70	\$28.81	\$29.96	\$31.16
3/4"	\$30.81	\$35.95	\$37.38	\$38.88	\$40.43	\$42.05
1"	\$45.39	\$54.57	\$56.75	\$59.02	\$61.38	\$63.84
1 1/2"	\$81.84	\$101.12	\$105.16	\$109.37	\$113.75	\$118.30
2"	\$125.59	\$156.98	\$163.26	\$169.79	\$176.58	\$183.65
3"	\$264.13	\$333.88	\$347.24	\$361.13	\$375.57	\$390.60
4"	\$468.28	\$594.58	\$618.36	\$643.10	\$668.82	\$695.57
6"	\$1,175.53	\$1,497.70	\$1,557.61	\$1,619.91	\$1,684.71	\$1,752.10
8"	\$2,050.48	\$2,614.96	\$2,719.56	\$2,828.34	\$2,941.48	\$3,059.14
10"	\$3,071.25	\$3,918.44	\$4,075.17	\$4,238.18	\$4,407.71	\$4,584.02

Variable Rates

	Current					
Tier	Rate	FY 2025	FY 2026	FY 2027	FY 2028	FY 2029
Tier 1	\$2.14	\$2.37	\$2.46	\$2.56	\$2.66	\$2.77
Tier 2	\$3.21	\$2.60	\$2.71	\$2.82	\$2.93	\$3.05
Tier 3	\$4.27					
Tier 4	\$6.41					

Sewer Rates

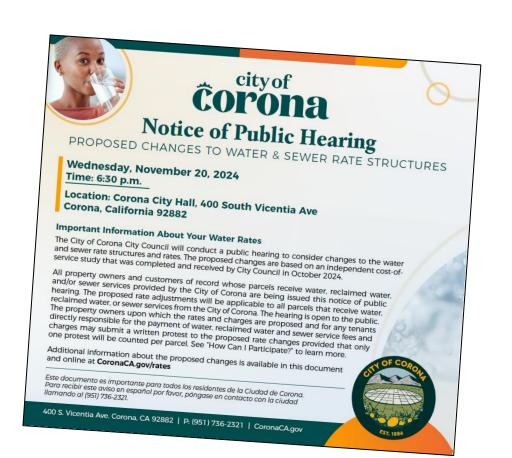
	Current Residential	FY 2025	FY 2026	FY 2027	FY 2028	FY 2029
Base charge (All Connections)	\$45.60	\$45.46	\$50.01	\$55.01	\$60.51	\$66.56
Variable charge (non-residential >8 HCF)	N/A	\$5.50	\$6.05	\$6.66	\$7.32	\$8.05

Greenfield Electric Rates (Residential)

	Current Rate	FY2025	FY2026	FY2027	FY2028	FY2029
Fixed Charge, \$/month	Single Family: \$0.88 Multi-Family: \$0.67	\$15.90	\$16.54	\$17.20	\$17.89	\$18.61
Energy \$/kWh Tier 1 Baseline	\$0.11808	\$0.10100	\$0.10504	\$0.10924	\$0.11361	\$0.11815
Energy \$/kWh Tier 2 101-130% Baseline	\$0.13741	\$0.11100	\$0.11544	\$0.12006	\$0.12486	\$0.12985
Energy \$/kWh Tier 3 131-200% Baseline	\$0.22696	¢0.21000	ĆO 21940	\$0.22714	ຽດ ລວດລວ	¢0 24569
Energy \$/kWh Tier 4 over 200% Baseline	\$0.32337	\$0.21000	\$0.21840	30.22714	\$0.23623	\$0.24568
Public Benefits Charge \$/kWh	Incl. in rates	\$0.00378	\$0.00405	\$0.00419	\$0.00433	\$0.00448

Next Steps

- Proposition 218 notice mailed to all property owners and customers
 - Protest letters accepted by mail or email <u>Prop218@CoronaCA.gov</u>
- Rate information available online at www.CoronaCA.gov/rates
- Community meetings
- Rate Adoption Public Hearing –
 November 20, 2024



Community Meetings

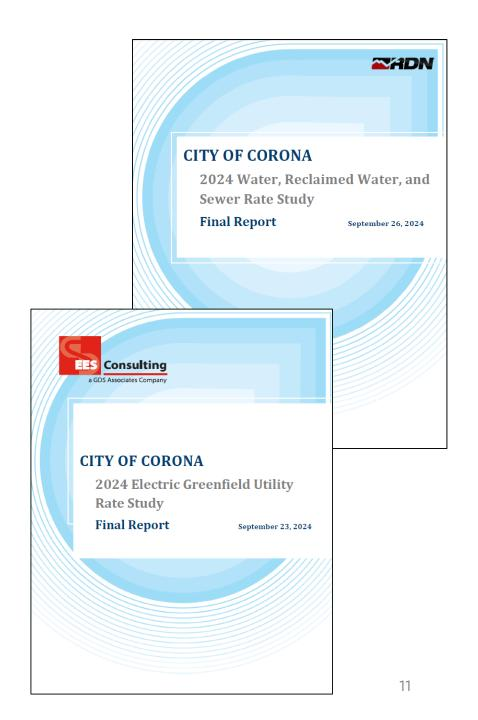
Date	Time	Location
Thursday, October 24 th	6:30 p.m.	Staybridge Suites @ Dos Lagos
Saturday, November 2 nd	2:00 p.m.	Council Chambers @ City Hall
Thursday, November 7 th	11:00 a.m.	Council Chambers @ City Hall
Thursday November 7 th	6:30 p.m.	Council Chambers @ City Hall

Next Steps/Schedule

- Council Workshop 1 (policy objectives) May 1, 2024
- Council Workshop 2 (financial plan presentation) June 5, 2024
- Council Workshop 3 (rate structure options) July 3, 2024
- Council Workshop 4 (recommendations) August 21, 2024
- Council Meeting to Receive Report October 2, 2024
- Rate Hearing November 20, 2024
- Second Reading December 4, 2024
- Rate Implementation January 1, 2025

The Ask

City Council receive and file Utilities Rate Study Administrative Report as prepared by RDN



Thank you

